



FFBT - FFBT/A Long moulder for « baguette » french loaves

The FFBT long moulder is designed for producing French bread such as baguette, petit-pain, parisienne and generally speaking to mould dough with high water content requiring a very delicate processing.

Features

MODEL

- Structure made of aluminium alloy and steel painted with dual cycle anti-corrosion treatment using epoxy powders (food contact).
- ABS thermoformed side casing and control panel.
- · Dough sheeting by means of two non-sticking cylinders, rolling by mesh rolling belt, loaf lengthen by two countermoving felt belts.
- Felt coated loaf collecting chute, movable upwards.
- · Dough thickness sheeting and loaf lenth can be adjusted by high precision adjusting wheels.
- Ultra-silent belt drive.
- Performances: piece weight min./max. gr. 80-1000, max. approx. output pieces/hour 1500 (FFBT) - 2000 (FFBT/A).
- Electrical power supply: V. 400/3/50Hz (different voltages on request).

•Configurations:

- FFBT: version designed for manual feeding.
- FFBT/A: version designed for automatic feeding and to be coupled to ECP intermediate prover.

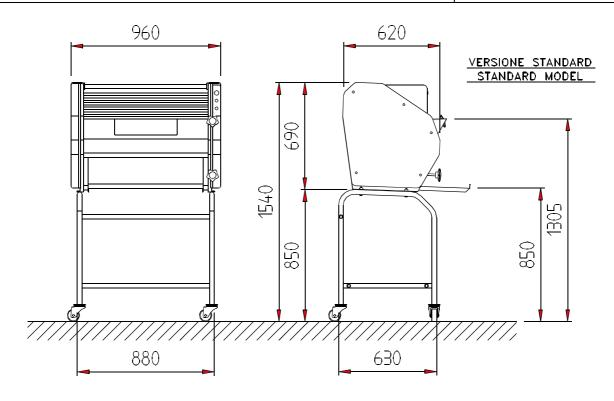
Options:

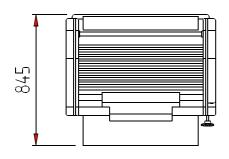
- CAV: Stand on wheels made of painted steel tu-----.
- 2/TE: Slow exit belt with support for moulder to handtake loaves easily. Useful length mm. 1240.
- PARISIENNE: Completely closed proving cupboard trolley mounted on wheels ø 80. Stainless steel structure and casing, 9 aluminium holed trays mm. 600x800, front panel made of cloth suitable for alimentary use. Upper top to receive the long moulder. Dimensions: mm. 850x750xh.900.

This machine complies (Fregulations.

MODEL	кет.	Description			
FFBT		Long moulder for « baguette » - manual feeding.			
FFBT/A		Long moulder for « baguette » - fed by the ECP proofer.			
OPTIONS					
CAV		Stand on wheels (it excludes the slow exit belt)			
2/TE		Slow exit belt with support			
PARISIENNE	ISIENNE Cupboard trolley with trays and supporting top				

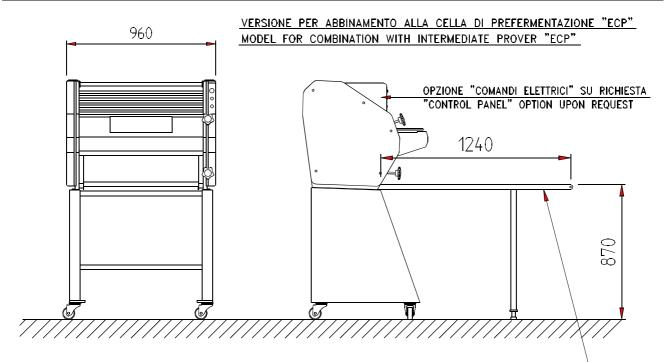
FILONATRICE — FFBT	Macchine_2002/023
LONG MOULDER - FFBT	01/10/01





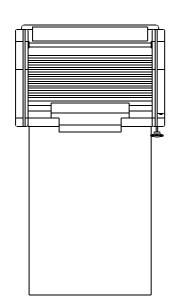
DATI TECNICI - TECHNICAL FEATURES		FFBT
POTENZA INSTALLATA - INSTALLED POWER	kW	0.55
POTENZA MAX ASSORBITA - MAX ABSORBED POWER	kW	0.55
INGOMBRO - OVERALL DIMENSIONS	mm	960x620x690
INGOMBRO CON CARRELLO - OVERALL DIMENSIONS WITH TROLLEY	mm	960x630x1540
PESO - WEIGHT	kg	135
PESO CON CARRELLO - WEIGHT WITH TROLLEY	kg	150
PESO CON IMBALLO IN CARTONE - WEIGHT IN CARTON PACKING	kg	160
VOLUME IMBALLO IN CARTONE - VOLUME IN CARTON PACKING	m³	0.75
CONNESSIONE ELETTRICA-PLUG COUPLING		3PH+Gr

FILONATRICE - FFBT/A	Macchine_2002/024
LONG MOULDER — FFBT/A	01/10/01



ACCESSORIO A RICHIESTA TAPPETO ESTRAZIONE PEZZI MOD. "2TE" POTENZA kW 0.09

ACCESSORY UPON REQUEST EXTRACTION BELT TYPE "2TE" POWER kW 0.09



DATI TECNICI - TECHNICAL FEATURES		FFBT/A
POTENZA INSTALLATA - INSTALLED POWER	kW	0.55
POTENZA MAX ASSORBITA - MAX ABSORBED POWER	kW	0.55
INGOMBRO - OVERALL DIMENSIONS	mm	960×620×690
INGOMBRO CON CARRELLO - OVERALL DIMENSIONS WITH TROLLEY	mm	960×630×1540
PESO - WEIGHT	kg	135
PESO CON CARRELLO - WEIGHT WITH TROLLEY	kg	150
PESO CON IMBALLO IN CARTONE - WEIGHT IN CARTON PACKING	kg	160
VOLUME IMBALLO IN CARTONE - VOLUME IN CARTON PACKING	m ³	0.75
CONNESSIONE ELETTRICA-PLUG COUPLING		3PH+Gr